THE MISSISSIPPI BAR

2018 ECONOMIC SURVEY

Table of Contents

Introduction	1
General member responses	2
Position and knowledge of practice operations	2
Personnel employed	3
What is the method of compensation for associates in your firm?	4
2018 / 2016 Comparative:	
Annual compensation – Associates by experience	4
Annual compensation – Legal Secretary by experience	5
Annual compensation – Legal Assistants by experience	5
Metro v Non-metro area annual compensation	6
Benefits offered to attract and retain personnel	7
What services does your firm contract out?	
What percentage of your gross income is spent on non-salaried overhead?	8
What percentage of your gross income is spent on professional salaries?	9
What percentage of gross income is spent on technology, research, subscriptions and	
group health insurance?	
Percentage of 2018 gross fees by area of practice?	
What percentage of 2018 fees was used in certain billing methods?	
How often do you bill clients?	
The percentage of fees that were uncollectable comparative in 2018/2016	
How often do you adjust hourly rates	
Respondents by county	
Respondents by gender	
Respondents by age group	
•	
Respondent's legal education and training	
What is the status of your practice/employment?	
On average, how many billable hours do you have per year, comparative 2018/2016	
When you charge on an hourly basis, what is your standard hourly rate	
Are you in private practice?	
How many years have you been in private practice?	
How long have you been a licensed attorney?	
On average, your personal annual income from practicing law, comparative 2018/2016	
What is the size of your firm?	
Size of firm comparative 2018/2016	
What is the structure of your firm?	
Structure of firm comparative 2018/2016.	

Table of Contents

(Continued)

Thoughts on the economic circumstances of practicing law compared to last year	22
In an average month, how many hours do you spend on civic/community work?	22
In an average month, how many hours do you spend on pro bono legal work?	23
How many work days in 2018 did you take for vacation time	23
With regards to your own activities, the quantity of work comparative 2018/2016	24
The factors determining fees	25
Thoughts on future demands for paid billable lawyers services	25
Do you have professional liability insurance?	26
Thoughts on requirements and disclosures for professional liability insurance	26 - 27
What types of advertising/marketing do you or your firm use	27
Thoughts of your legal profession	28 - 29
Thoughts on the economic circumstances of practicing law	

INTRODUCTION

The 2018 Mississippi Bar Economic Survey was administered electronically in June, 2019. The survey was made available to all Bar members through a link emailed to them.

The questions for the survey were suggested by the Mississippi Bar. The accounting firm of Grantham Poole was responsible for the administration and tabulation of the survey and its results. The last survey was conducted in 2017 using 2016 financial data. Where appropriate, comparative data is shown.

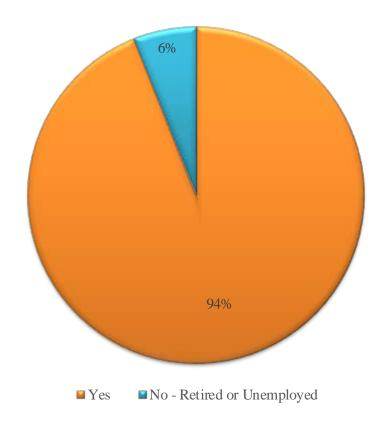
A total of 733 members responded and completed the survey. Of the responses received, the largest percentages were from Hinds county (31.07%), Madison county (9.26%) and Harrison county (9.67%). Over 12% of the respondents were out-of-state. General characteristics noted in the results included the following:

- 58.85% of the respondents were male; 41.15% were female
- 85.80% of the respondents were Caucasian, 11.52% of respondents were African American
- 95.47% of the respondents work full-time in the practice of law
- 51.44% graduated from the University of Mississippi School of Law; 31.48% graduated from the Mississippi College School of Law; 17.08% received their law degrees from other institutions
- Most participants were employees and almost a third were under the age of 35

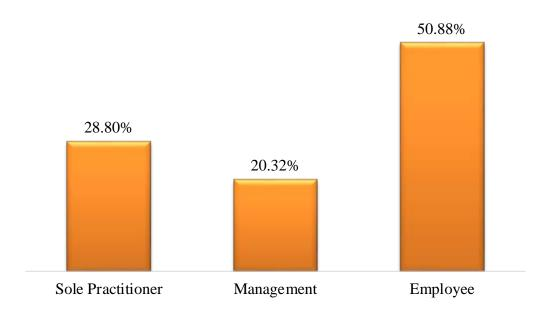
The charts that follow illustrate the answers to questions relating to firm structure and size, income and salaries, hourly rates and billable hours, marketing and personal satisfaction with the profession.

Thank you for your participation.

Are you an active practicing member of the Bar?

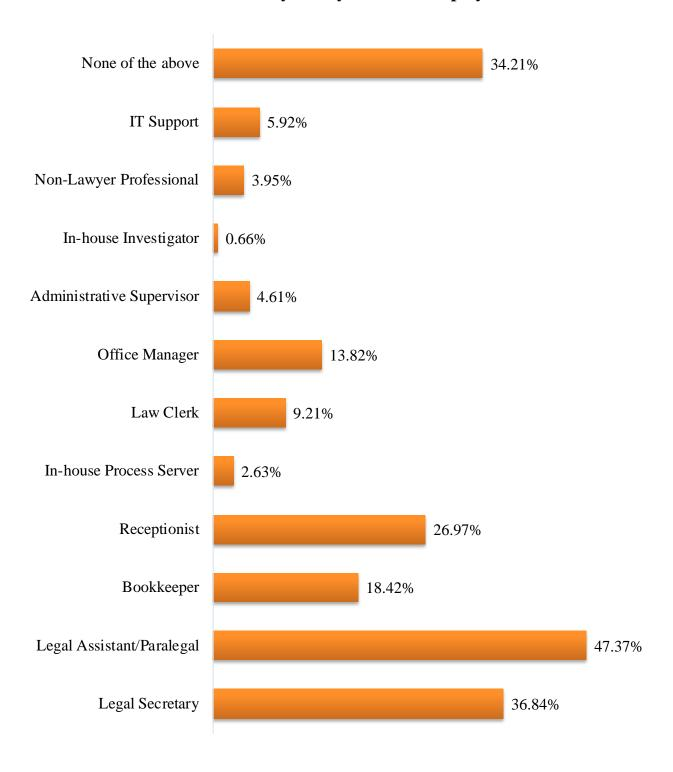


Position and knowledge of practice operations

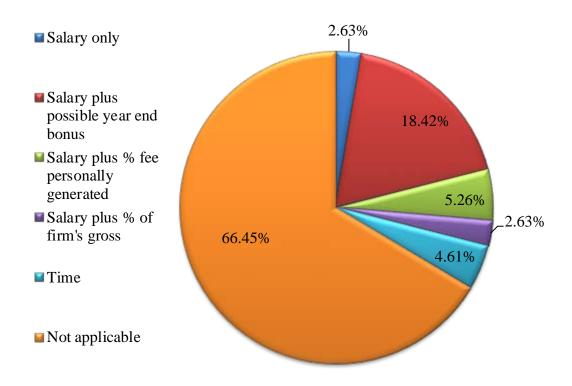


FIRM /EMPLOYER / EMPLOYEE DATA

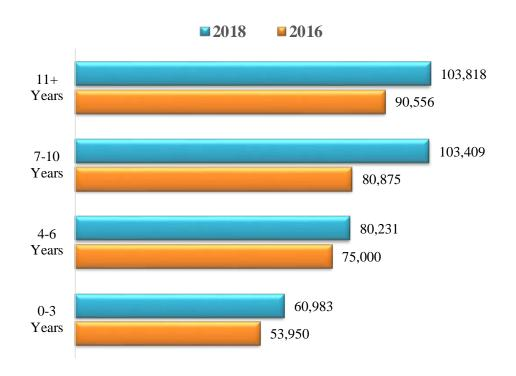
Personnel you or your office employs



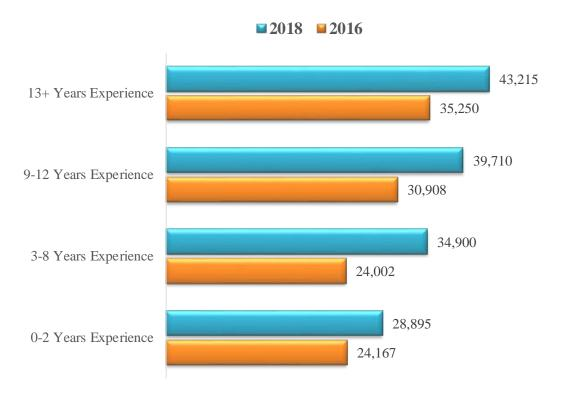
If you have associates, what is the usual method of compensation?



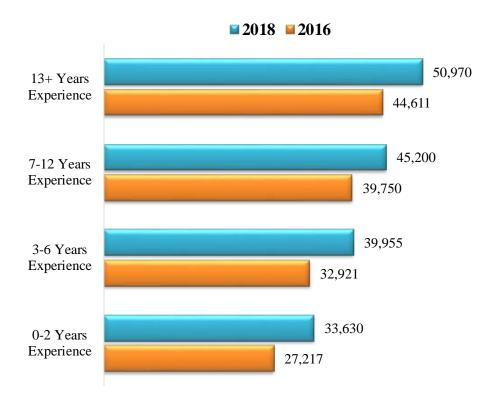
What is the annual salary of an associate in your firm by experience? (2018 / 2016 Comparative)



What is the annual salary of a secretary in your firm? (2018 / 2016 Comparative)



What is the annual salary of a legal assistant/paralegal in your firm? (2018 / 2016 Comparative)



Annual Salary Metro / Non-Metro Comparative

(Metro area is defined as Hinds, Madison and Rankin Counties)

What is the annual salary of an Associate in your firm by experience?

	Metro	Non-Metro
0-3 Years	65,300	56,357
4-6 Years	79,000	81,667
7-10 Years	102,143	105,625
11+ Years	107,308	98,778

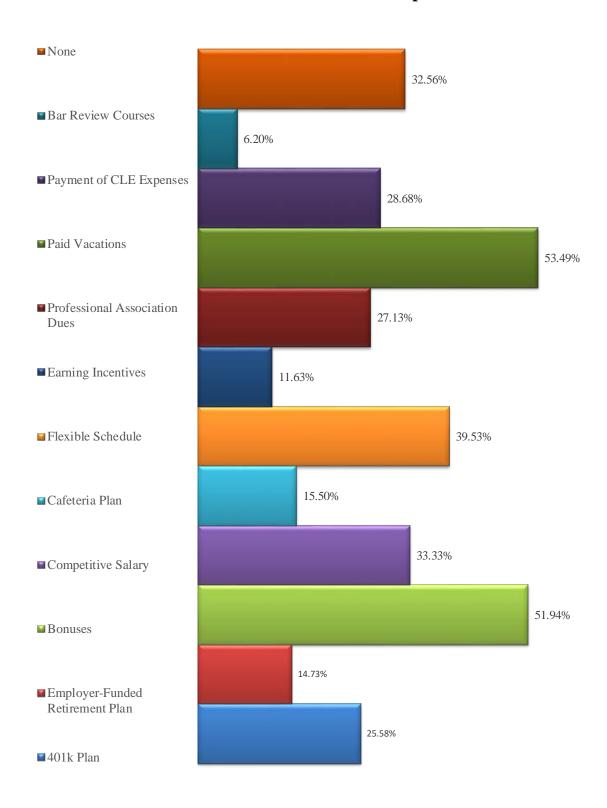
What is the annual salary of a Secretary in your firm?

	Metro	Metro Non-Metro	
0-2 Years	31,857	27,500	
3-8 Years	40,167	32,059	
9-12 Years	45,308	38,875	
13+ Years	54,550	40,780	

What is the annual salary of a Legal Assistant/Paralegal in your firm?

	Metro	Non-Metro
0-2 Years	35,343	32,368
3-6 Years	44,433	38,353
7-12 Years	49,067	41,333
13+ Years	50,333	51,474

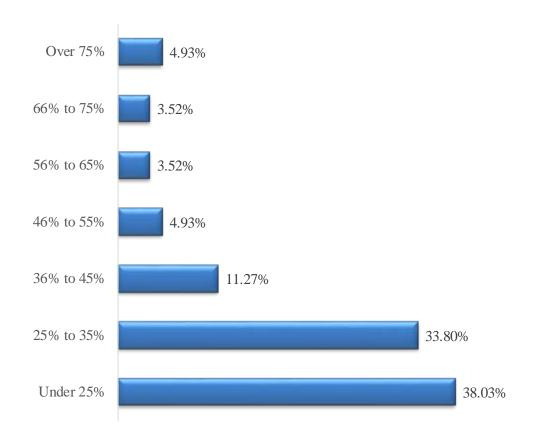
Benefits offered to attract and retain personnel



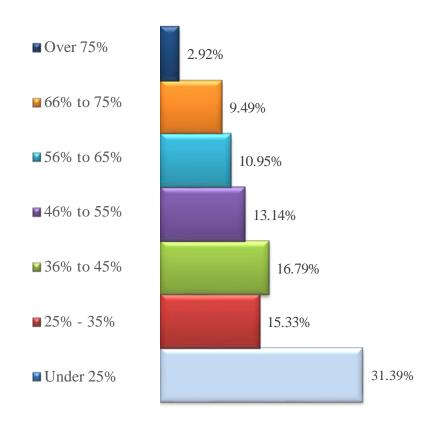
Do you contract for the following services?



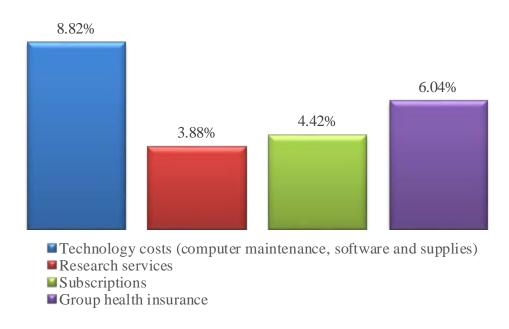
What percentage of your gross income is spent on non-salaried overhead?



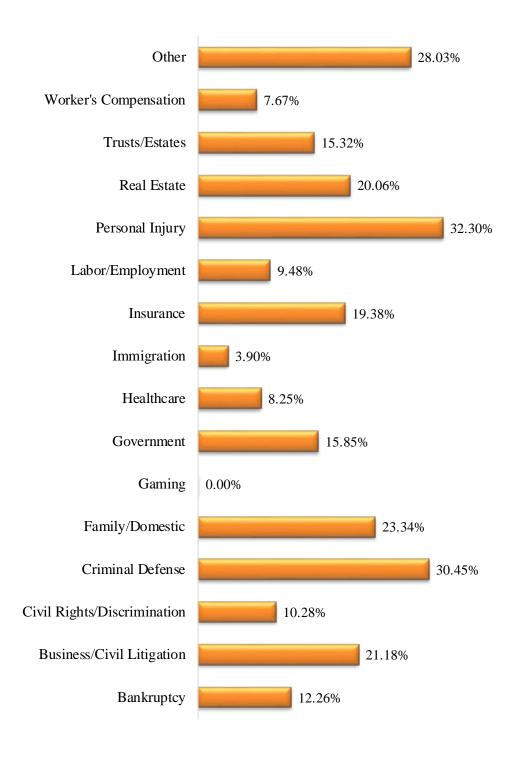
What percentage of your gross income is spent on professional salaries?



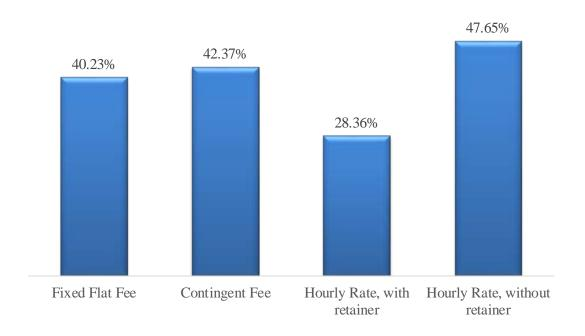
What percentage of gross income is spent on the following: (expense ÷ gross fees)



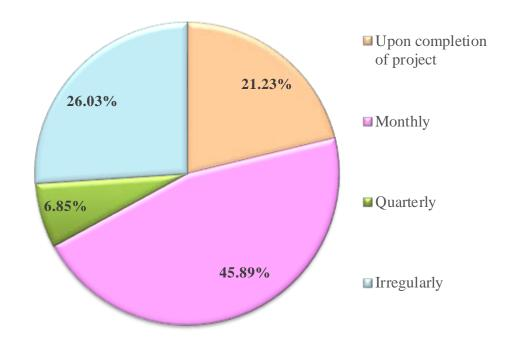
Percentage of your 2018 gross fees by area of practice



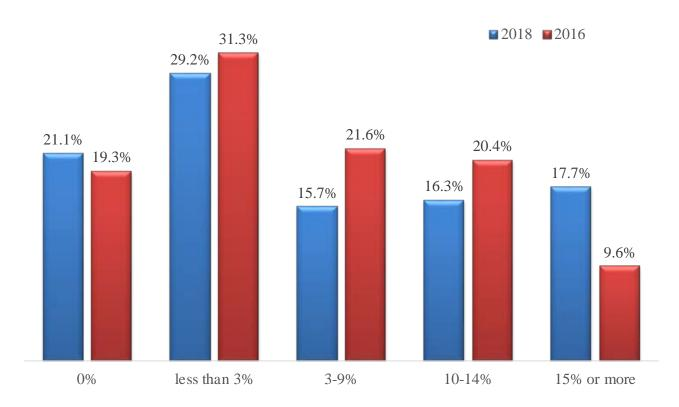
During 2018, what percentage of fees was billed using the following billing methods?



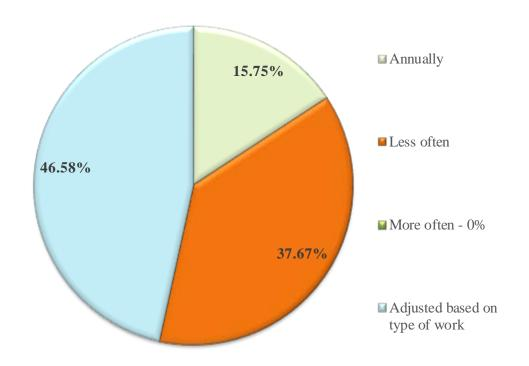
How often do you usually bill clients?



The percentage of fees that were uncollectable in 2018 was -



How often do you adjust hourly rates?

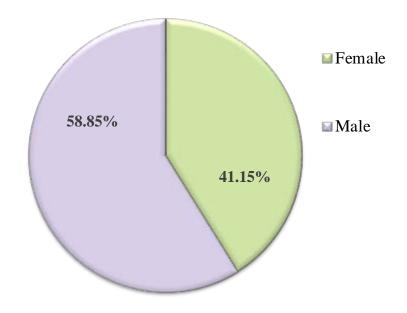


In what Mississippi County is your office located?

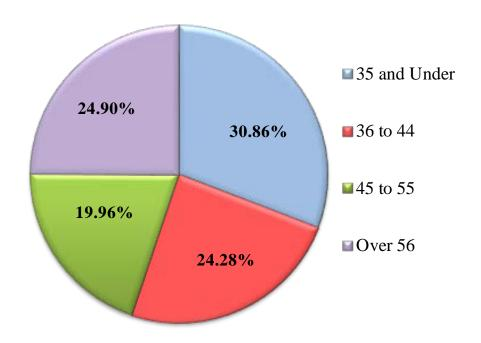
Adams	1.03%	Leake	0.21%
Amite	0.21%	Lee	2.67%
Attala	0.21%	Leflore	0.82%
Bolivar	0.62%	Lincoln	0.62%
Chickasaw	0.21%	Lowndes	0.41%
Choctaw	0.21%	Madison	9.26%
Clarke	0.21%	Marion	0.21%
Coahoma	0.41%	Montgomery	0.21%
Copiah	0.41%	N/A - Out of State	12.55%
Covington	0.21%	Neshoba	0.62%
DeSoto	1.65%	Newton	0.21%
Forrest	3.70%	Oktibbeha	0.82%
Franklin	0.21%	Panola	0.41%
George	0.21%	Pike	0.62%
Greene	0.41%	Rankin	3.09%
Grenada	0.21%	Scott	0.21%
Hancock	0.62%	Sunflower	0.21%
Harrison	9.67%	Tishomingo	0.21%
Hinds	31.07%	Warren	0.62%
Jackson	3.09%	Washington	1.44%
Jones	0.21%	Wayne	0.21%
Lafayette	7.61%	Wilkinson	0.21%
Lamar	0.82%	Winston	0.21%
Lauderdale	0.82%		

Counties not shown did not participate in survey.

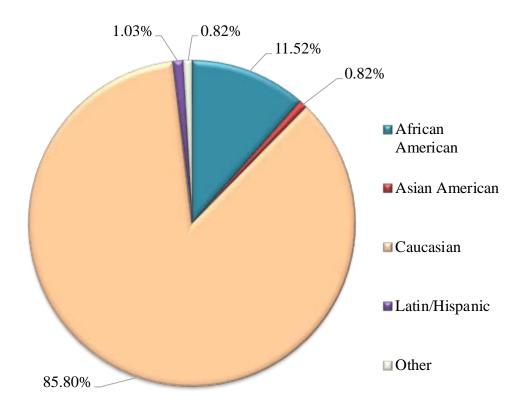
Respondents Gender



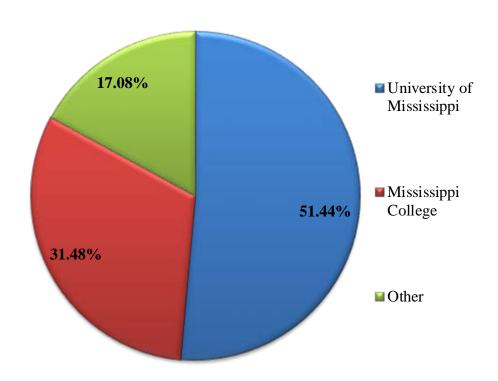
Respondents Age Group



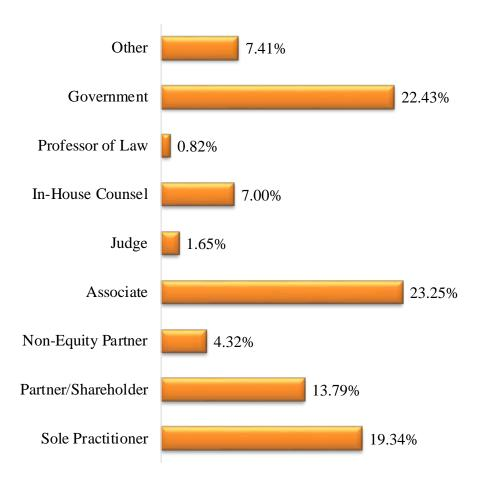
Racial / Ethnic Background of Respondents



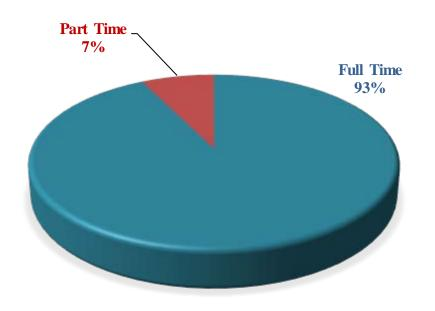
Where did you receive your legal education / training?



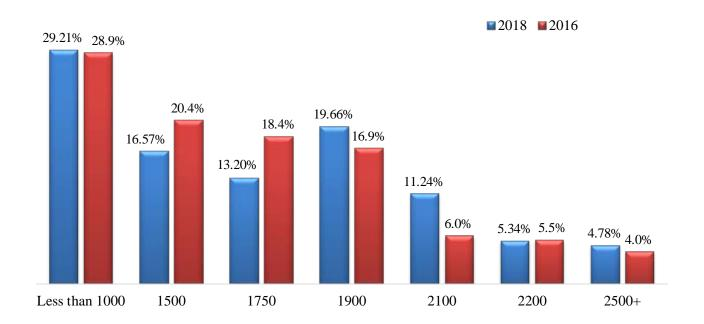
What is your type of employment?



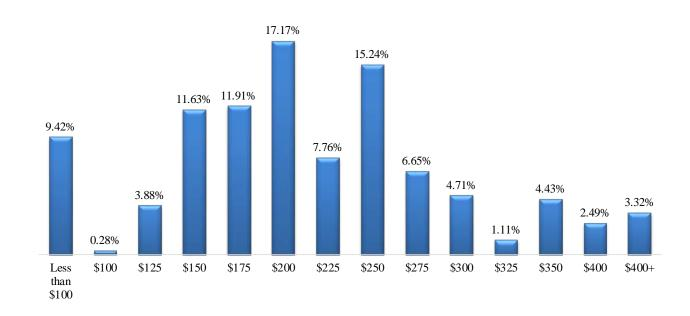
What is the status of your practice /employment?



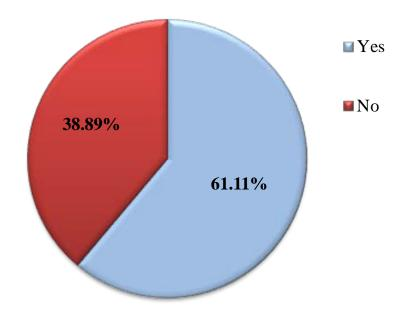
On average, how many billable hours do you have per year? (2018 / 2016 Comparative)



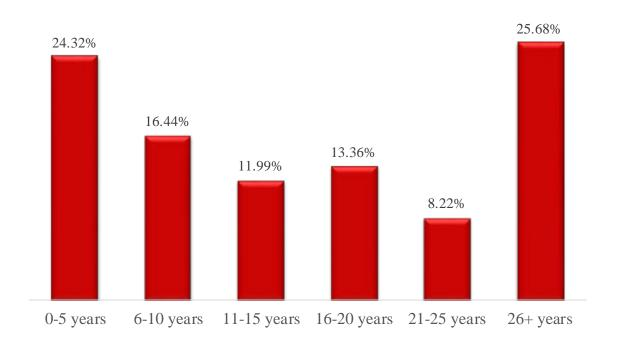
When you charge on an hourly basis, what is your standard hourly rate?



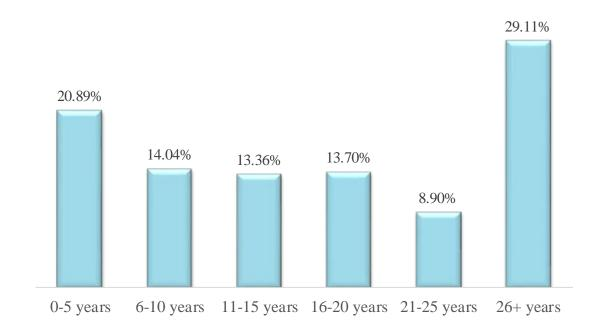
Are you in private practice?



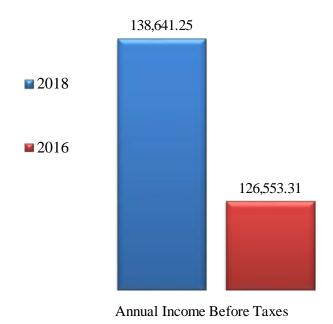
How many years have you been in private practice?



How long have you been a licensed attorney?

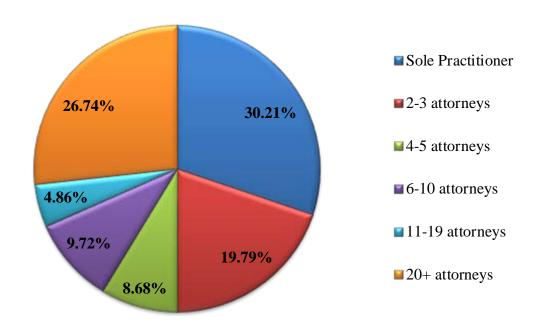


On average, what was your personal annual income from practicing law in 2018? (2018 / 2016 Comparative of all responses)

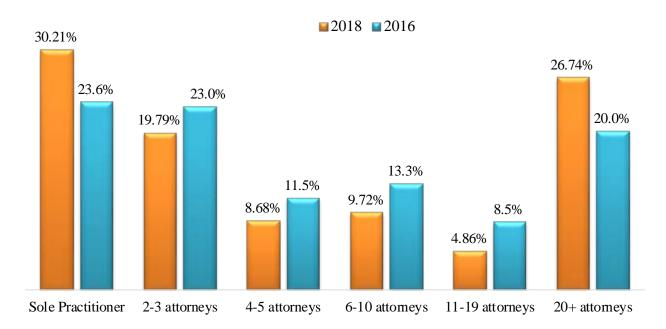


What is the size of your firm? (2018 / 2016 Comparative)

2018

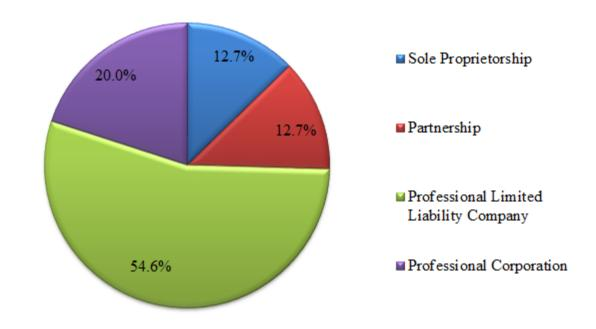


2018 / 2016

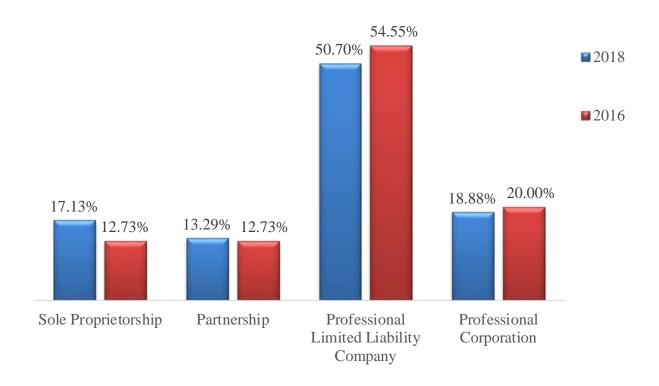


What is the structure of your firm? (2018 / 2016 Comparative)

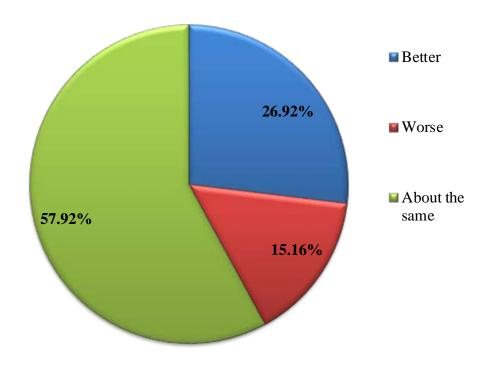
2018



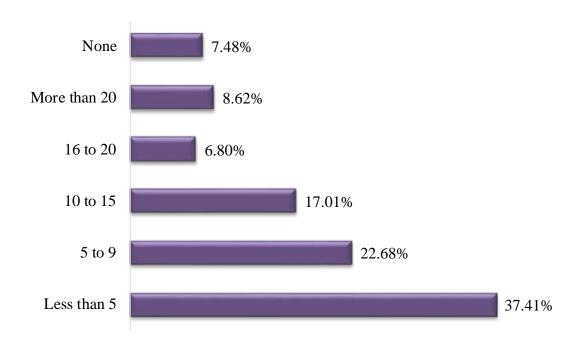
2018 / 2016



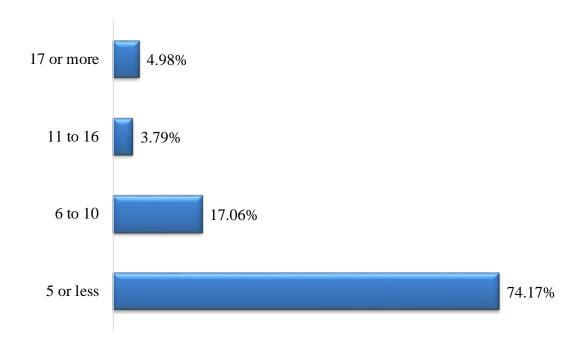
Compared to last year, on the whole, are the economic circumstances of practicing law:



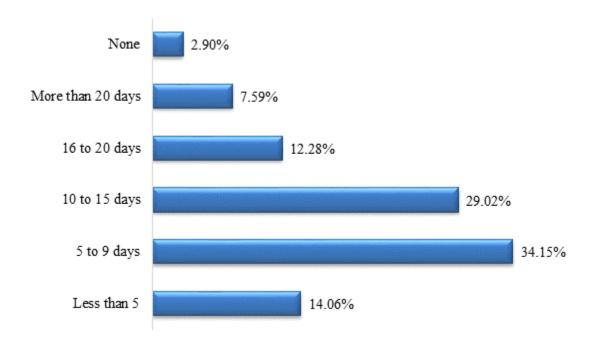
In an average month, how many hours do you spend on civic and community work?



In an average month, how many hours do you spend on pro bono legal work?

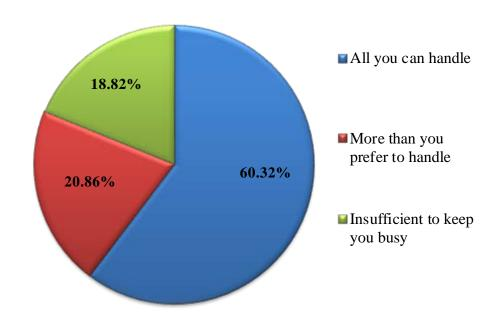


How many work days in 2018 did you take for vacation time?

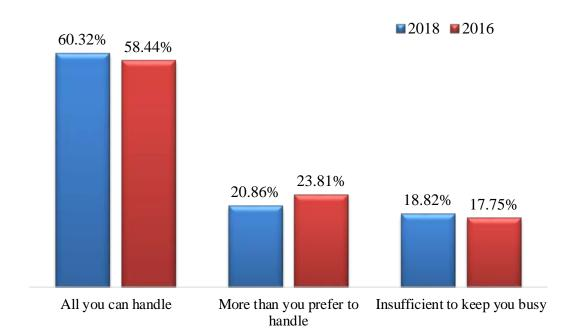


With regards to your own activities, the quantity of your work is: (2018 / 2016 Comparative)

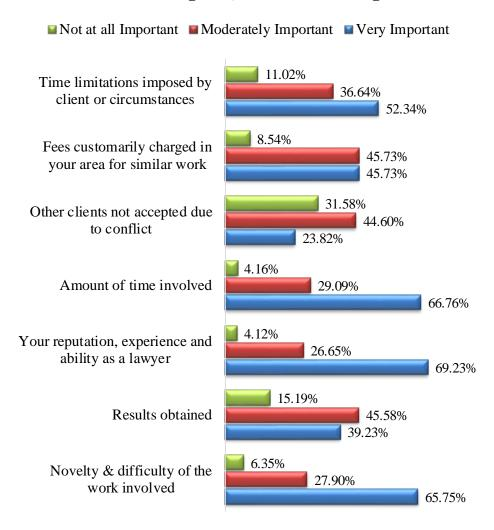
2018



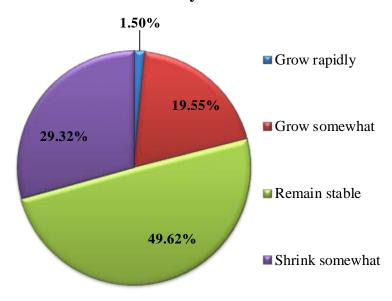
2018 / 2016



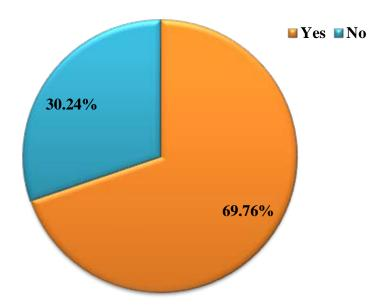
In determining fees, rate the following factors:



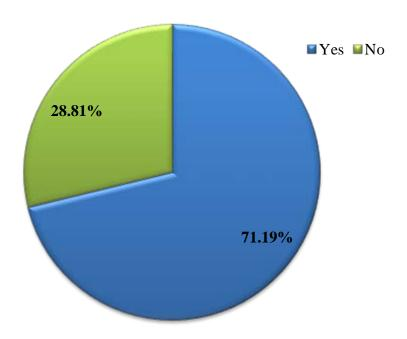
During the next 5 years do you expect the demand for paid billable lawyer services in your area to:



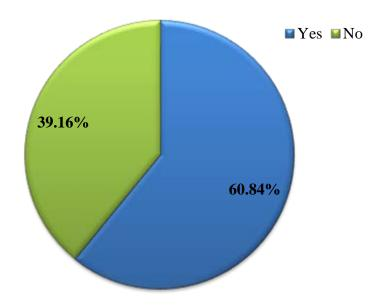
Do you have professional liability insurance?



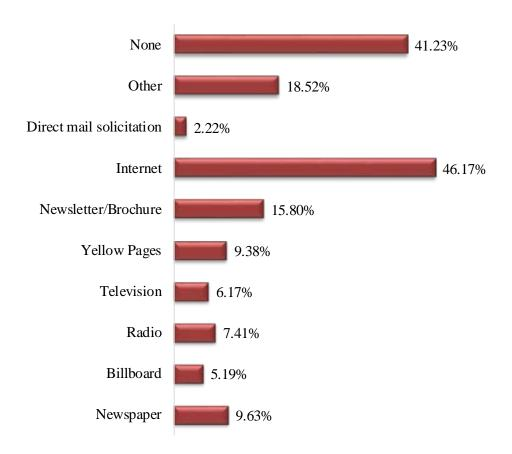
Should attorneys be required to maintain professional liability insurance?



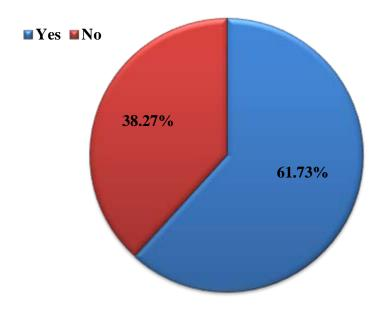
Should attorneys be required to disclose to their clients when the attorney does not maintain professional liability insurance coverage?



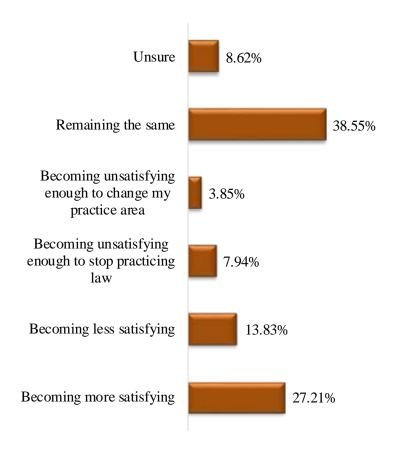
What types of advertising/marketing do you or your firm use?



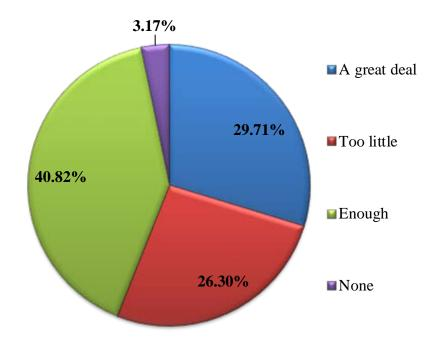
Would you pursue the legal profession as a career if you were making the decision again?



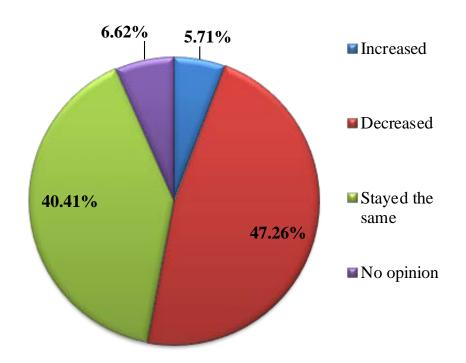
What are your expectations with the practice of law?



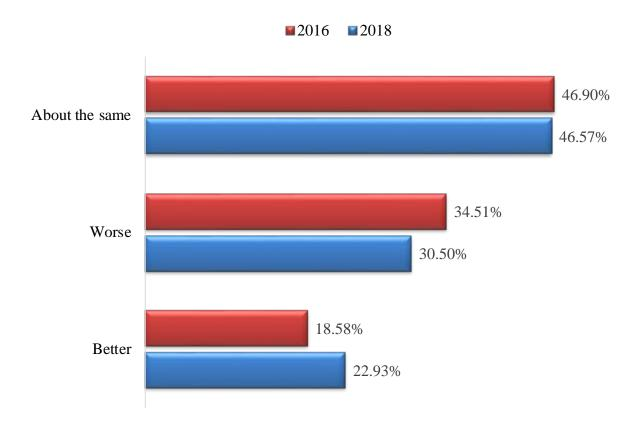
Do you get personal satisfaction from the practice of law?



In the past five years, do you think that the professionalism among lawyers has...



What are your perceptions of the current economic conditions for your law practice compared to prior years? (2018 / 2016 Comparative)



What is your perception of the future economic outlook for your law practice?

